

# RADIATOR

#### **USE AND INSTRUCTIONAL MANUAL**


Thank you for purchasing this product. Please read the instruction carefully for details.



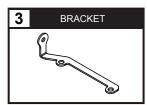
#### **ATTENTION**

- 1. Upon installation make sure the environment is clean as it may affect its precision.
- 2. We shall not be held liable and shall not accept any liability, obligation or responsibility whatsoever for any damage on the item during assembly and disassembly.

### 1 PARTS INCLUDED (YAMAHA)








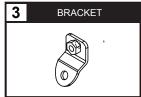




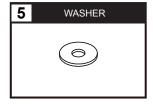
## -1 PARTS INCLUDED (HONDA)











### 2 DISCLAIMER

Please ensure the contents in this package matches the above diagram/part (1 & 1-1). If there are missing parts, kindly refer to the place you bought from.

Installation diagram in part 3 is for illustration purpose only and a general guide. It may not match your motorcycle model please check the service or owner's manual of your motorcycle for instructions. Seek professional help if you have difficulties installing our products.





S/No	Description
1	Radiator Cap
2	Bracket
3	Radiator Outlet Hose
4	Water Pump Inlet Hose
5	Radiator Inlet Hose

S/No	Description
6	Thermostat Housing Cover
7	Thermostat
8	Radiator Assembly
9	Fan Motor Assembly

